Platforms for Data Intensive Research

Dryad & DryadLINQ Windows Azure

Roger Barga

Architect, Cloud Computing Futures Group

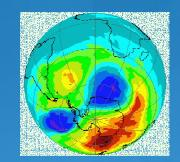
Microsoft Research (MSR)

Science 2020


"In the last two decades advances in computing technology, from processing speed to network capacity and the Internet, have revolutionized the way scientists work.

From sequencing genomes to monitoring the Earth's climate, many recent scientific advances would not have been possible without a parallel increase in computing power - and with technologies such as the quantum computer edging towards reality, what will the relationship between computing and science bring us over the next 15 years?"











http://research.microsoft.com/towards2020science

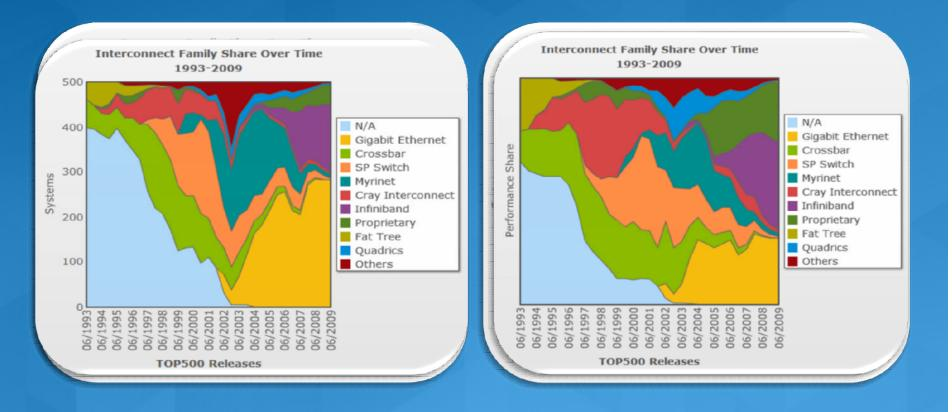
Sapir–Whorf: Context and Research Sapir–Whorf Hypothesis (SWH) Language influences the habitual thought of its speakers Scientific computing analog Available systems shape research agendas Consider some past examples Cray-1 and vector computing VAX 11/780 and UNIX Workstations and Ethernet PCs and the web Inexpensive clusters and Grids Today's examples multicore, sensors, clouds and internet scale services

Today's Truisms (2009)

Bulk computing is almost free ... but applications and power are not & programming large systems is hard Inexpensive sensors are ubiquitous ... but data fusion remains difficult & our ability to collect outpaces our ability to analyze Moving lots of data is {still} hard ... because we're missing trans-terabit/sec networks People are really expensive! ... robust software remains extremely labor intensive Our political/technical approaches must change ... or we risk solving irrelevant problems

The Pull of Economics ...

Moore's "Law" favored consumer commodities
 Specialized processors and systems faltered
 "Killer micros" and industry standard blades led
 Inexpensive clusters now dominate



The Pull of Economics ...

Moore's "Law" favored consumer commodities Specialized processors and systems faltered "Killer micros" and industry standard blades led Inexpensive clusters now dominate Today's economics Manycore processors/accelerators Software as a service/cloud computing Multidisciplinary data analysis and fusion This is the driving change in technical computing

Just as "killer micros" and inexpensive clusters

Cloud Economics

When applications are hosted

- Even sequential ones are embarrassingly parallel
- Few dependencies among users
- Unprecedented economies of scale
- Moore's benefits accrue to platform owner
 - $2x \text{ processors} \rightarrow$
 - 1/2 servers (+ 1/2 power, space, cooling ...)
 - Or 2X service at the same cost

Tradeoffs not entirely one-sided due to
Latency, bandwidth, privacy, off-line considerations
Capital investment, security, programming problems

New Software Architecture New platforms...

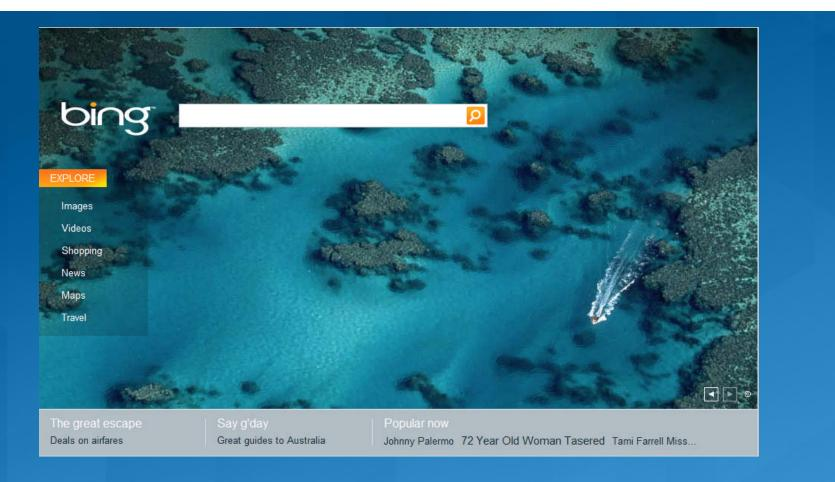
Global Services



Insights: Not Just FLOPS Or Bytes



Software + Data + Services = Insights



When someone wants to find information on their favorite musician by submitting an internet search, they unleash the power of several hundred processors operating over terabytes of data. Why then can't a scientist seeking a cure for cancer invoke large amounts of computation over a terabyte-size database of DNA microarray data at the click of a button?

Microsoft's Dryad

Running on >> 10⁴ machines
Analyzing > 10Pb data <u>daily</u>
Runs on clusters > 3000 machines
Handles jobs with > 10⁵ processes each
Used by >> 100 developers
Rich platform for data analysis

Programming at Scale



- 12,000 cores (36 x 10¹² cycles/sec)
- 48 terabytes of RAM
- 9 petabytes of persistent storage

But, very hard to utilize

- Hard to program 12,000 cores
- Something breaks every day
- Challenge to deploy and manage

Challenges of Large Scale Computing

Scalability

Adding load to a system should not cause outright failure but rather a graceful decline.

Reliability

Total system must support graceful decline in application performance rather than a full halt

Recoverability

If nodes fail, their workload must be picked up by functioning units.

Consistency

Concurrent operations or partial internal failures will not lead to externally visible nondeterminism.

Ability to Get Started Quickly

Developers can use their existing skills in a familiar environment

Distributed Data-Parallel Computing

- Nodes talk to each other as little as possible (shared nothing)
- Programmer is not allowed to communicate between nodes
- Data is spread throughout machines in advance, computation happens where it's stored.

Master program divvies up tasks based on location of data, detects failures and restarts, load balances, etc...

Simple Programming Model

Terasort, well known benchmark, time to sort time 1 TB data [J. Gray 1985]

- Sequential scan/disk = 4.6 hours
- DryadLINQ provides simple but powerful programming model
- Only few lines of code needed to implement Terasort

LINQ Microsoft's Language INtegrated Query Available in Visual Studio 2008

A set of operators to manipulate datasets in .NET

Support traditional relational operators


Select, Join, GroupBy, Aggregate, etc.

Data model

- Data elements are strongly typed .NET objects
- Much more expressive than SQL tables

Extremely extensibleAdd new custom operators

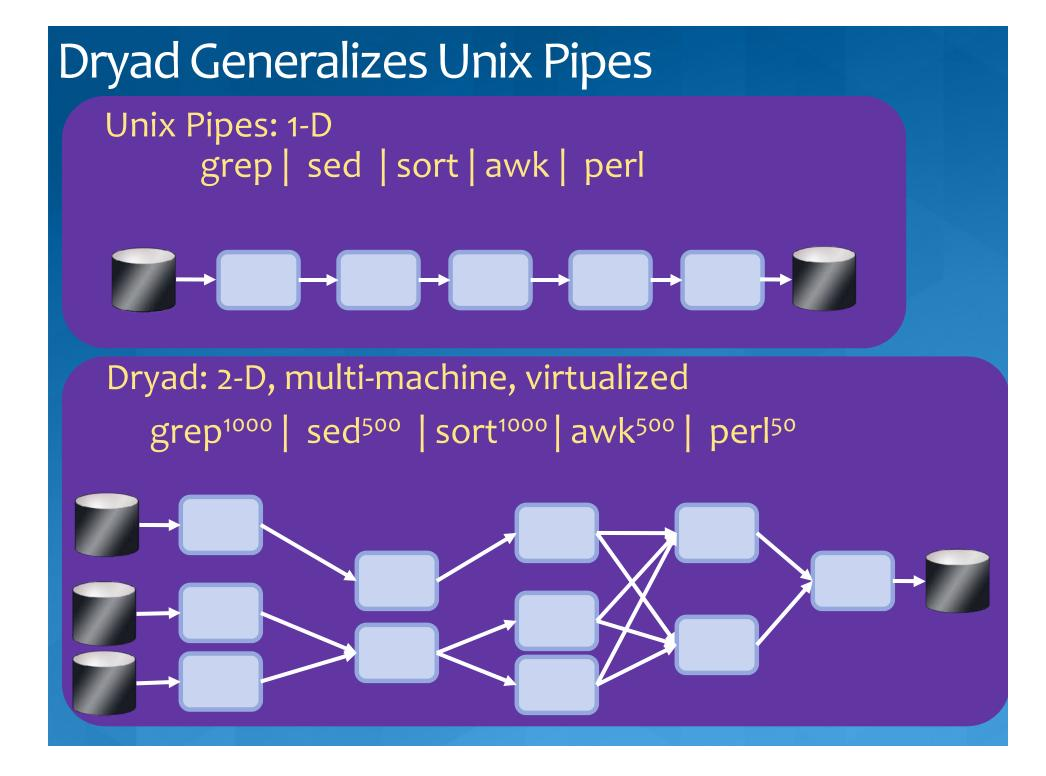
Add new execution providers

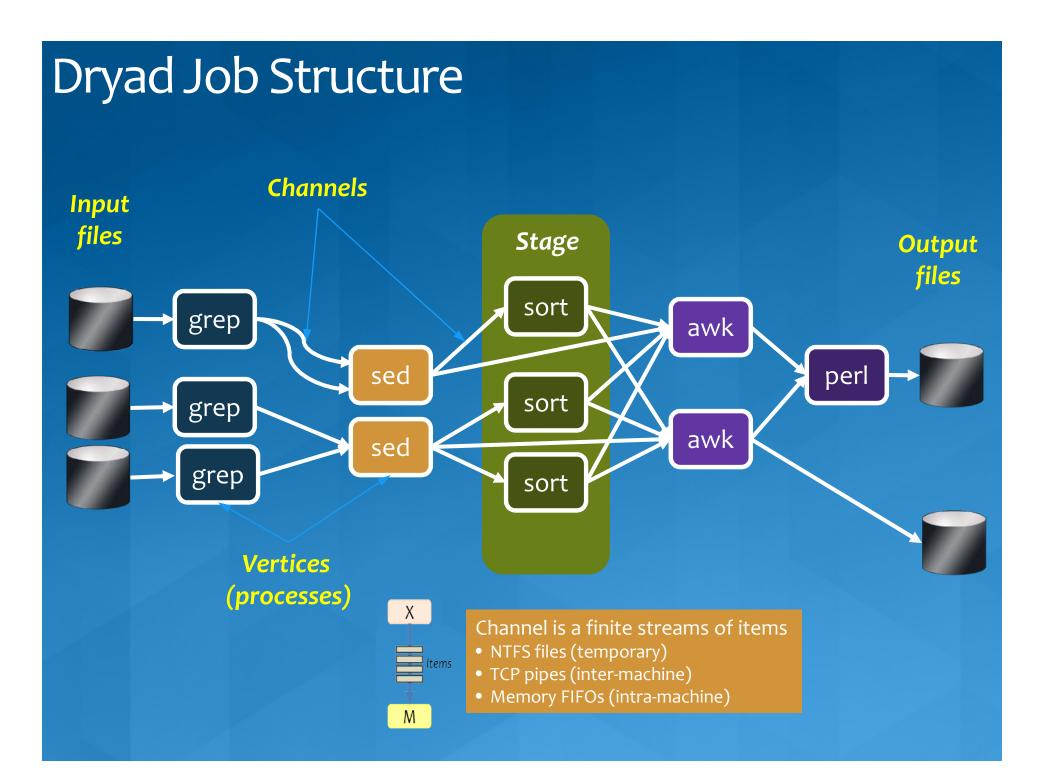


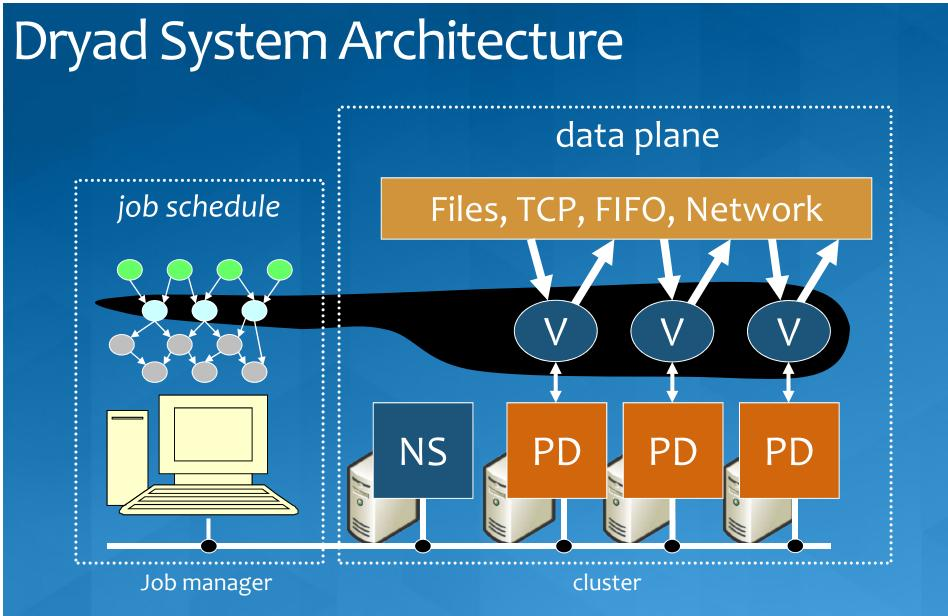
DryadLINQ Operators LINQ operators Where, Select, SelectMany, OrderBy, GroupBy, Join, GroupJoin, Aggregate Distinct Concat Union Intersect Ex

Where, Select, SelectMany, OrderBy, GroupBy, Join, GroupJoin, Aggregate, Distinct, Concat, Union, Intersect, Except, Count, Contains, Sum, Min, Max, Average, Any, All, Skip, SkipWhile, Take, TakeWhile, ...

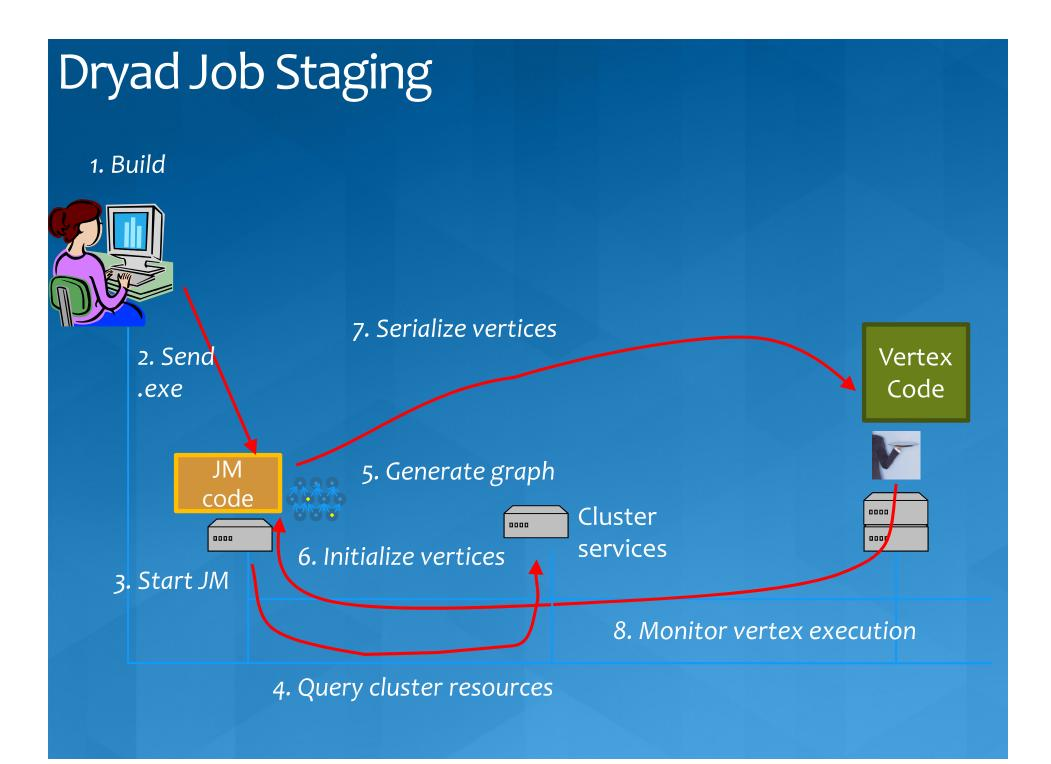
Operators introduced by DryadLINQ HashPartition, RangePartition, Apply, Fork, Materialize



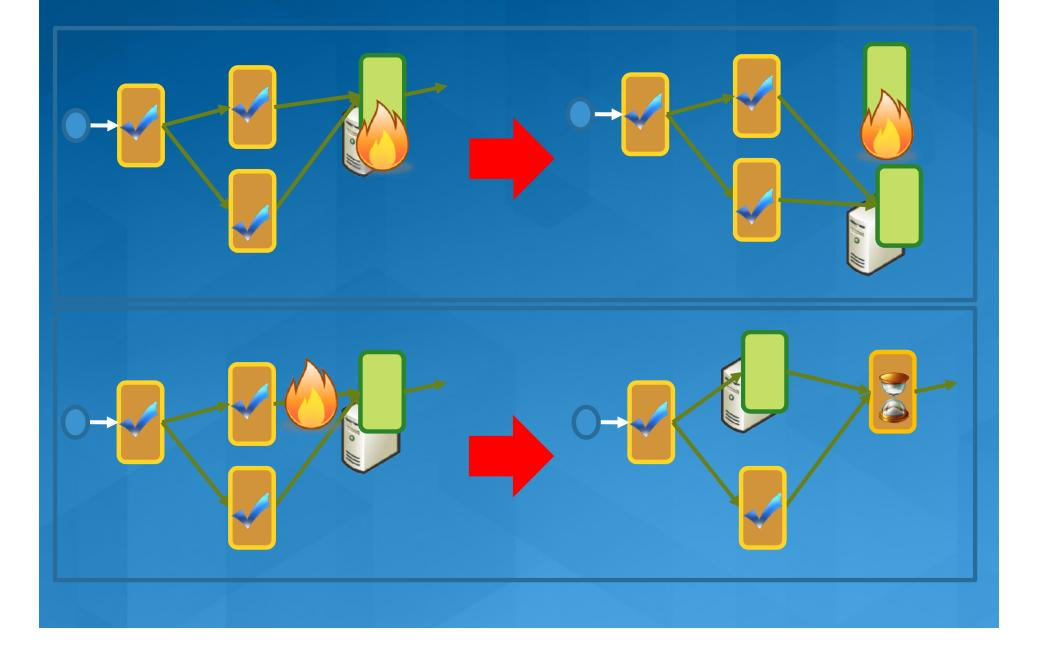


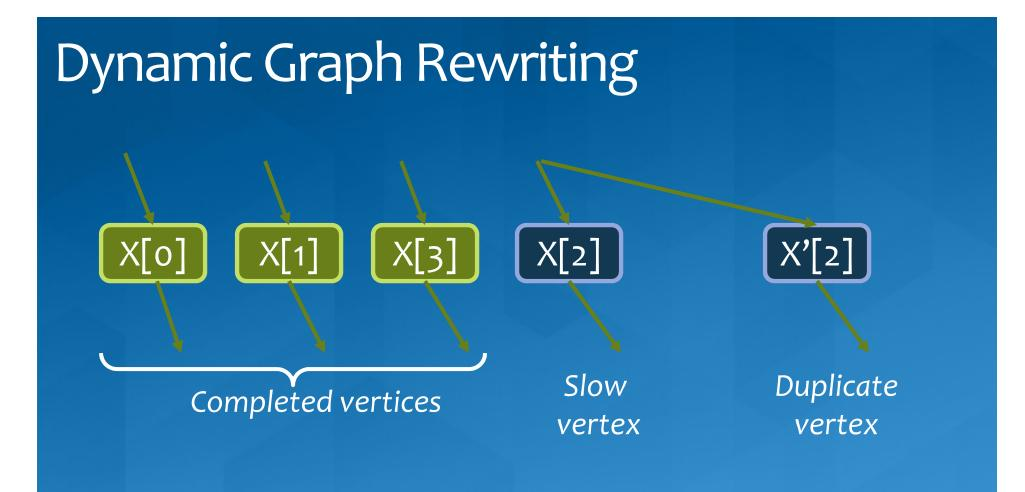


control plane

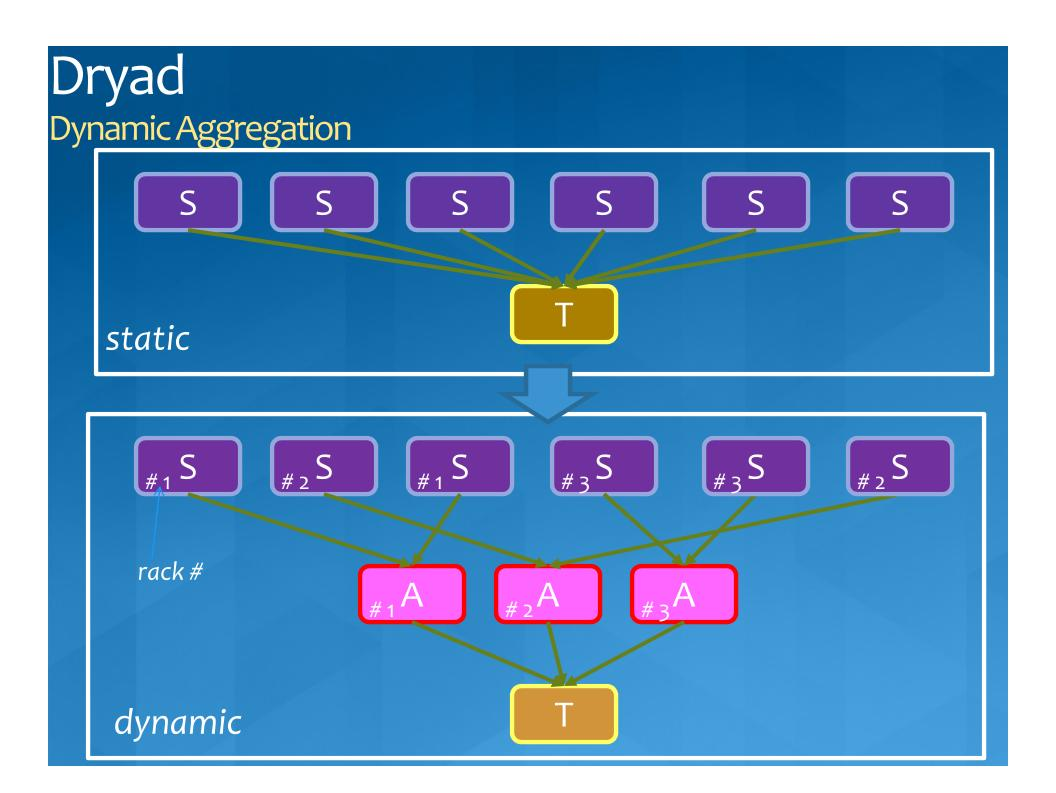


Fault Tolerance





Duplication Policy = f(running times, data volumes)



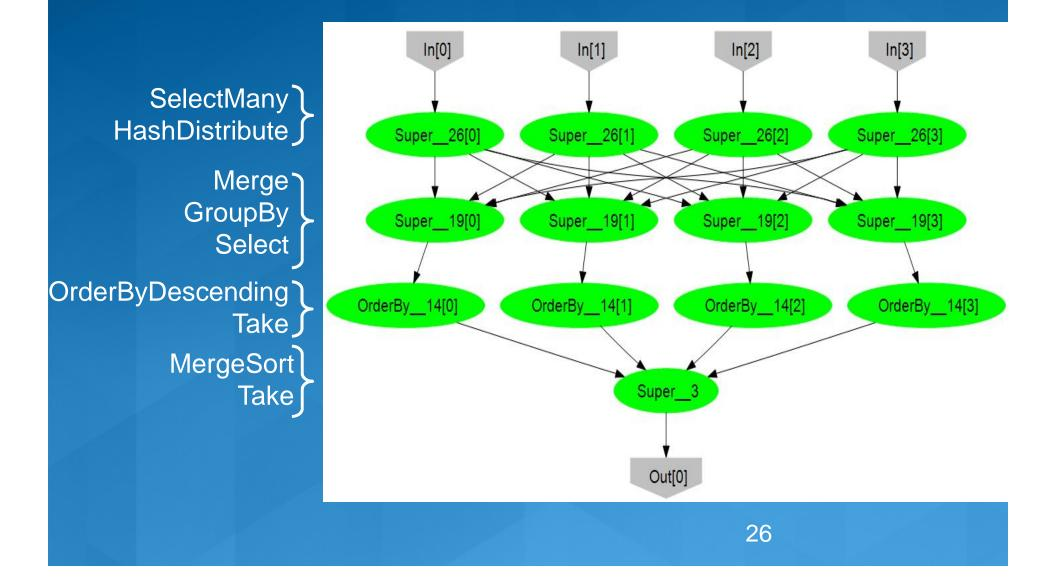
Example: Histogram

public static IQueryable<Pair> Histogram(
 IQueryable<LineRecord> input, int k)

```
var words = input.SelectMany(x => x.line.Split(' '));
var groups = words.GroupBy(x => x);
var counts = groups.Select(x => new Pair(x.Key, x.Count())
var ordered = counts.OrderByDescending(x => x.count);
var top = ordered.Take(k);
return top;
```

"A line of words of wisdom"
["A", "line", "of", "words", "of", "wisdom"]
[["A"], ["line"], ["of", "of"], ["words"], ["wisdom"]]
[{"A", 1}, {"line", 1}, {"of", 2}, {"words", 1}, {"wisdom", 1}]
[{"of", 2}, {"A", 1}, {"line", 1}, {"words", 1}, {"wisdom", 1}]
[{"of", 2}, {"A", 1}, {"line", 1}]

Histogram Plan



Dryad Scheduler is a State Machine

Static optimizer builds execution graph

Vertex can run anywhere once all its inputs are ready.

Dynamic optimizer mutates running graph

- Distributes code, routes data;
- Schedules processes on machines near data;
- Adjusts available compute resources at each stage;
- Automatically recovers computation, adjusts for overload
 - If A fails, run it again;
 - If A's inputs are gone, run upstream vertices again (recursively);
 - If A is slow, run a copy elsewhere and use output from one that finishes first.
- Masks failures in cluster and network;

Dryad in Context

Application

	SQL	Sawzall	≈SQL	LINQ, SQL
Language		Sawzall	Pig, Hive	DryadLINQ Scope
Execution	Parallel Databases	Map- Reduce	Hadoop	Dryad
Storage		GFS BigTable	HDFS S3	NTFS Azure
				SQL Server

Dryad



Map-Reduce

many similarities

- Execution layer
- Job = arbitrary DAG
- Plug-in policies
- Program=graph gen.

- Exe + app. model
- Map+sort+reduce
- Few policies
- Program=map+reduce

- Complex (features)
 New (< 4 years)
 Still growing
 Internal (pending)
- SimpleMature (> 4 years)
- Widely deployed
- Hadoop

Combining Query Providers

Local Machine

Execution Engines

Cluster

Scalability

.Net program (C#, VB, F#, etc) LINQ provider interface

PLINQ LINQ-to-SQL

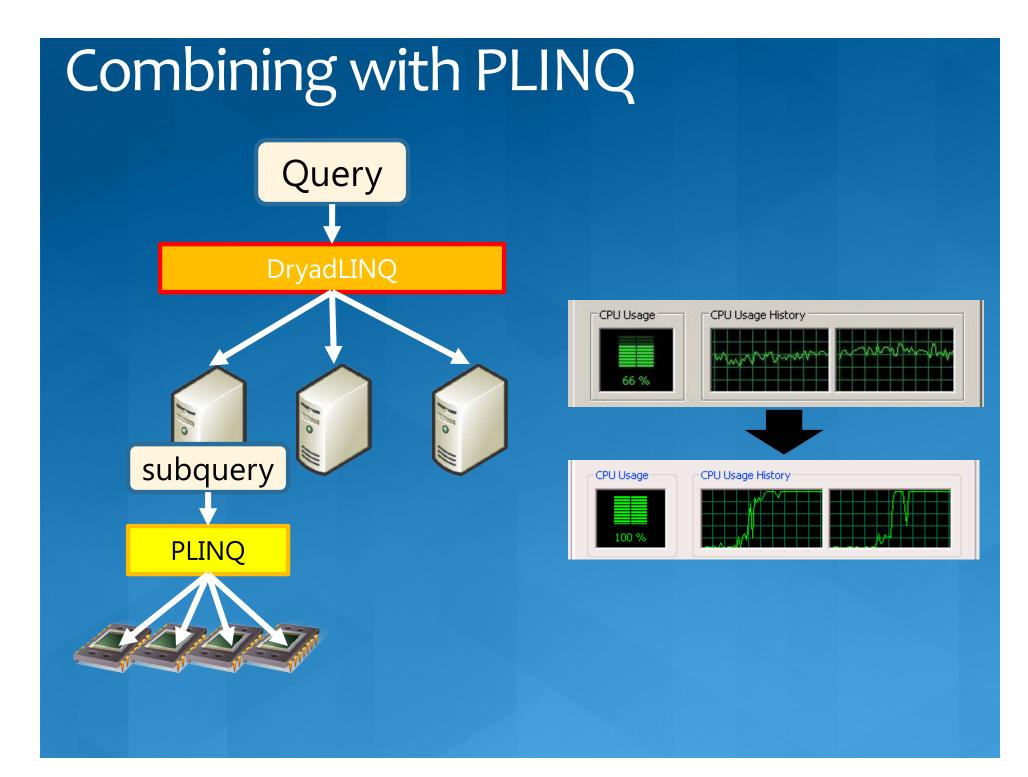
DryadLINQ

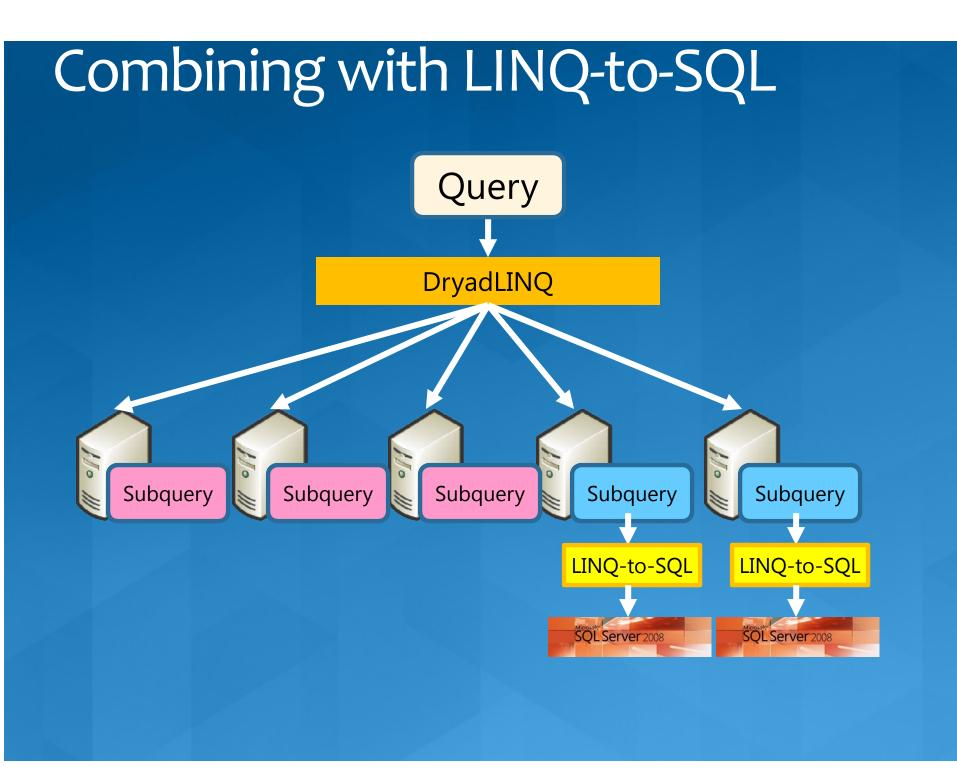
LINQ-to-Obj

Single cor

Multi-core

Single-core





Sample applications written using DryadLINQ	Class
Distributed linear algebra	Numerical
Accelerated Page-Rank computation	Web graph
Privacy-preserving query language	Data mining
Expectation maximization for a mixture of Gaussians	Clustering
K-means	Clustering
Linear regression	Statistics
Probabilistic Index Maps	Image processing
Principal component analysis	Data mining
Probabilistic Latent Semantic Indexing	Data mining
Performance analysis and visualization	Debugging
Road network shortest-path preprocessing	Graph
Botnet detection	Data mining
Epitome computation	Image processing
Neural network training	Statistics
Parallel machine learning framework infer.net	Machine learning
Distributed query caching	Optimization
Image indexing	Image processing
Web indexing structure	Web graph

"What's the point if I can't have it?"

- Glad you asked
- We offered Dryad+DryadLINQ to select academic partners (alpha release for evaluation purposes)
 - See the proceedings of IEEE eScience'09
- Broad academic/research release since July 2009
 - Dryad and DryadLINQ (binary for now, source release in planning)
 - With tutorials, programming guides, sample codes, libraries, and a community site.
 - Copies available here on USB drives
 - http://research.microsoft.com/en-us/collaboration/tools/dryad.aspx

What is a "cloud computing"?

"... data as a service..."

"cloud computing journal reports that ... "

".... software as a service..."

"... everything as a service..."

So What is Cloud Computing?...

Using a remote data center to manage scalable, reliable, ondemand access to application services and data.


Scalable means

- millions of simultaneous users
- Exploiting thousand-fold parallelism

Reliable means 5 "nines" ondemand available right now







Each data center is **11.5 times** the size of a football field

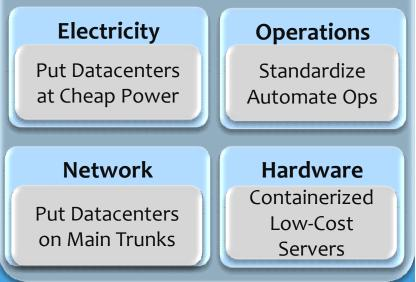
So What is Cloud Computing?...

Unprecedented economies of scale. Approx costs for a med size center,1K servers, and large, 50K server center.




Technology	Cost in Medium- sized Data Center	Cost in Very Large Data Center	Ratio
Network	\$95 per Mbps/ month	\$13 per Mbps/ month	7.1
Storage	\$2.20 per GB/ month	\$0.40 per GB/ month	5.7
Admin	~140 servers/ Administrat or	>1000 Servers/ Administrator	7.1

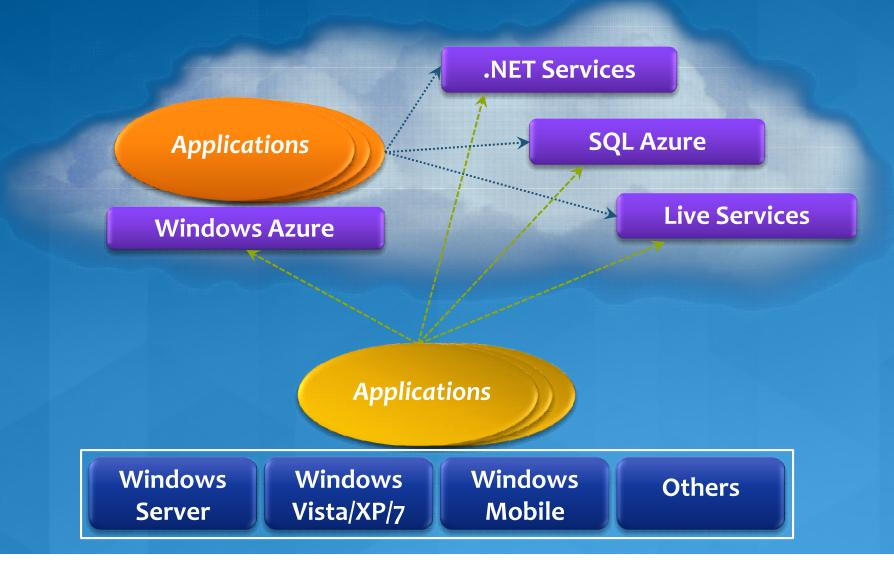


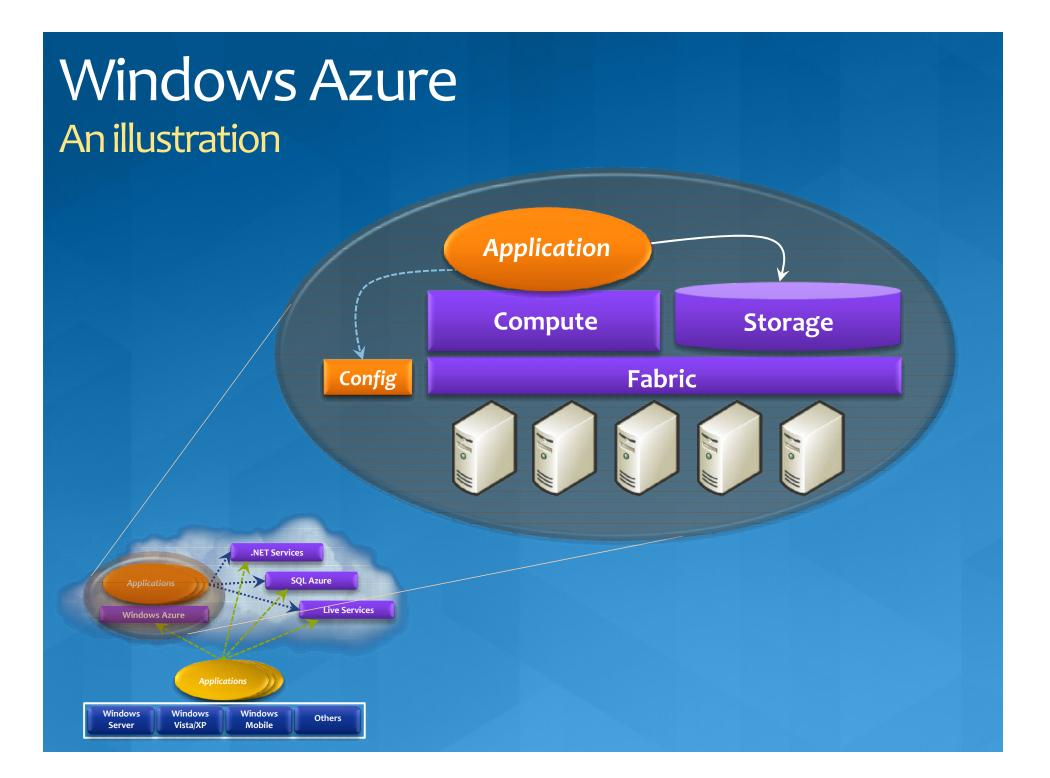


Modern Data Center: Containers Separating Concerns

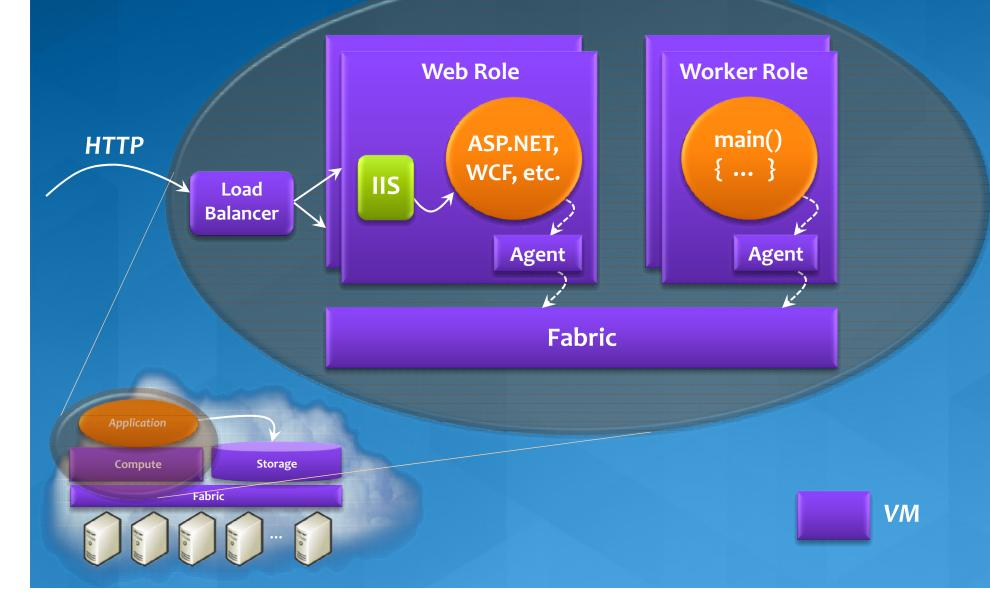


The Windows Azure Platform

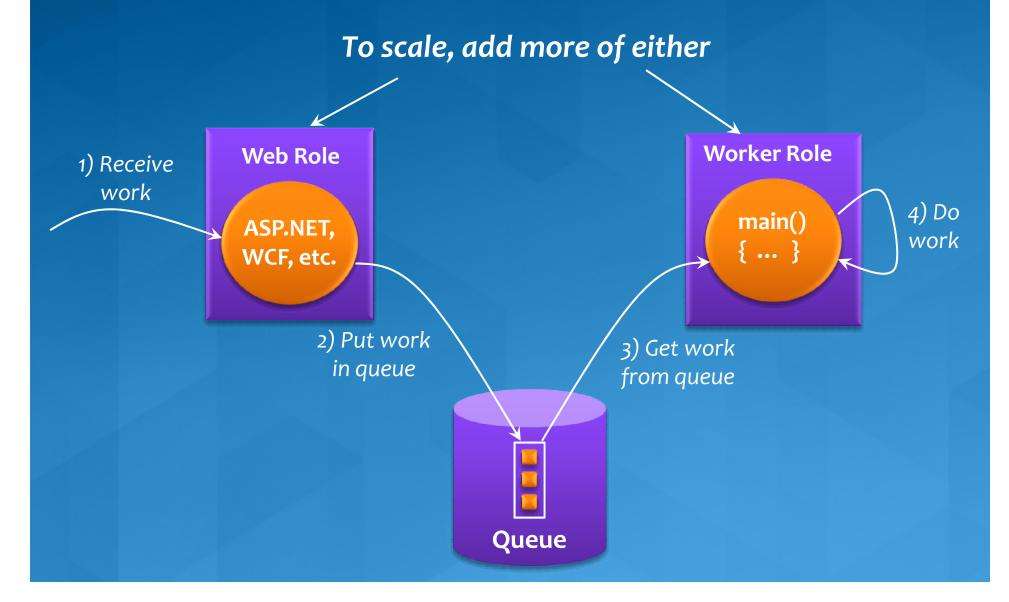




Windows Azure Compute Service A closer look



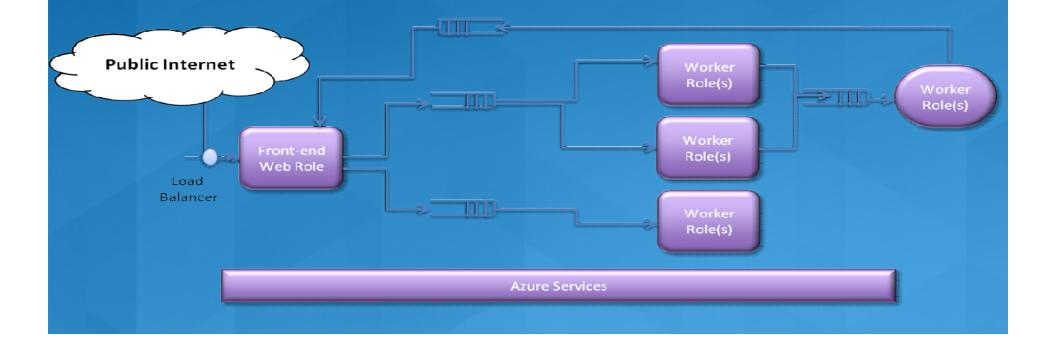
The Suggested Application Model Using queues



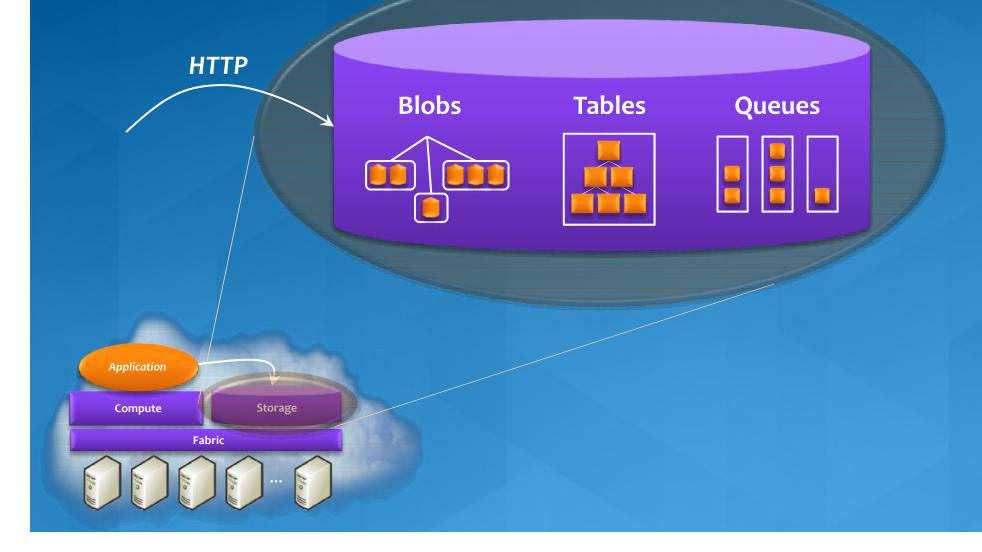
Scalable, Fault Tolerant Applications on Azure

Queues are the application glue

- Queues decouple different parts of application, making it easier to scale app parts independently;
- Flexible resource allocation, different priority queues and separation of backend servers to process different queues.
- Queues mask faults in worker roles.



Windows Azure Storage Service A closer look

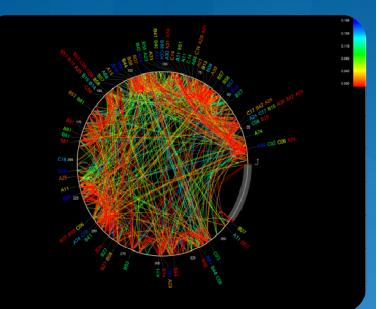


Science Example: PhyloD as an Azure Service

Statistical tool used to analyze DNA of HIV from large studies of infected patients

PhyloD developed by MSR and has been highly impactful

Small but important group of researchers



Cover of PLoS Biology November 2008

100's of HIV and HepC researchers actively use it
 1000's of research communities rely on results

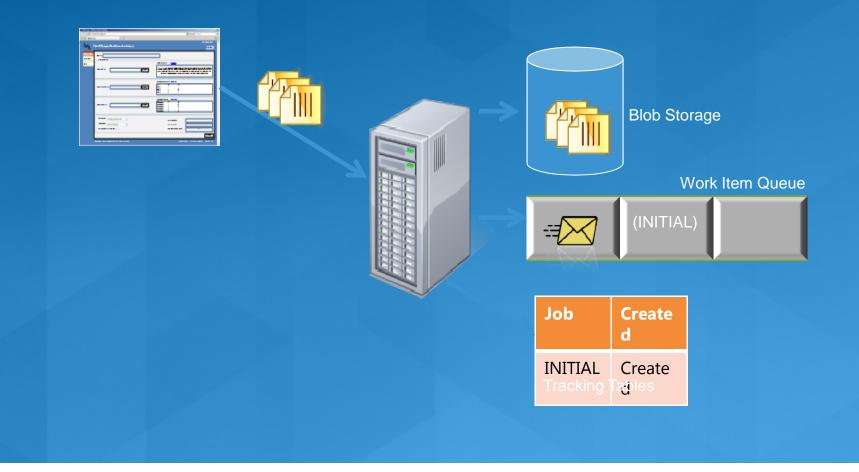
Typical job, 10 – 20 CPU hours Extreme jobs require 1K – 2K CPU hours

PhyloD Demonstration

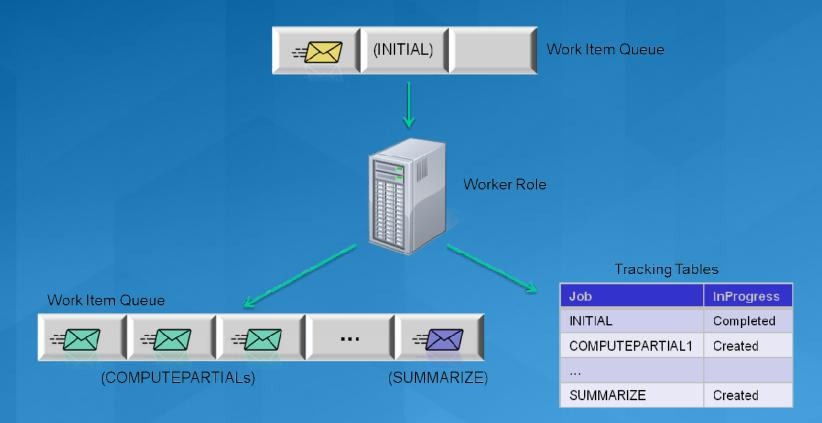
The web role provides an interface to the clients. Worker roles perform actual computation. Web role and worker roles share information using blobs, queue and tables.



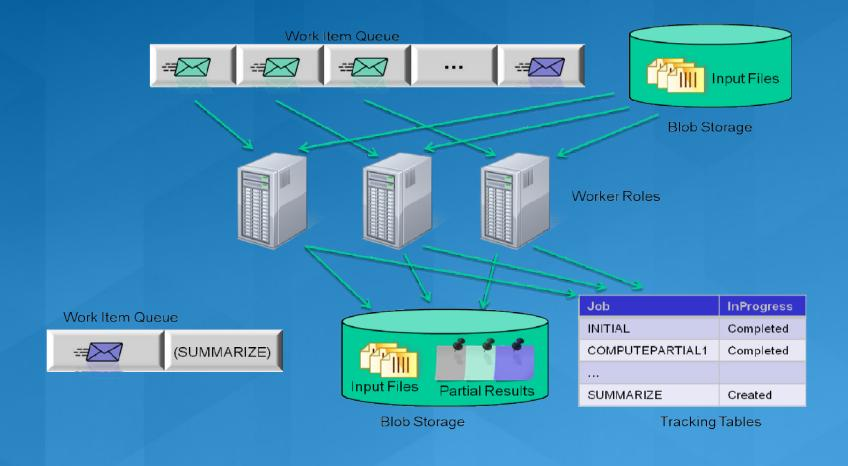
Web role copies input tree, predictor and target files to blob storage, enqueues INITIAL work item and updates tracking tables.



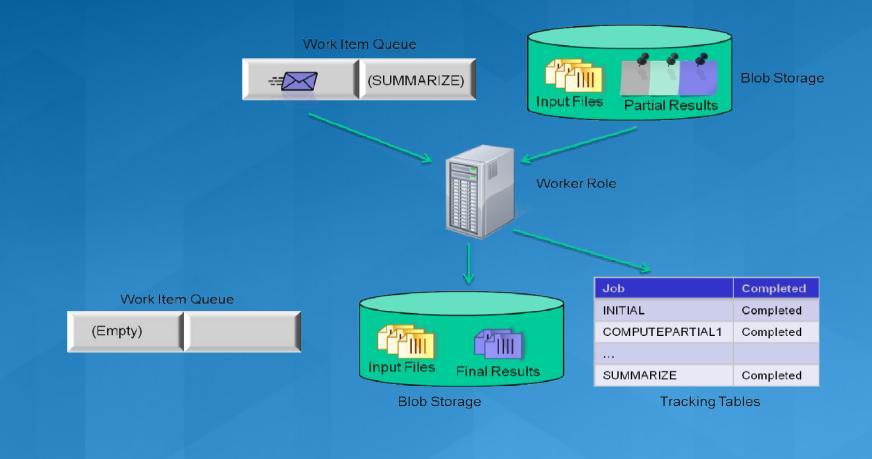
 Worker role enqueues a COMPUTEPARTIAL work item for each partition of the input problem followed by a SUMMARIZE work item to aggregate the partial results and finally updates the tracking tables.



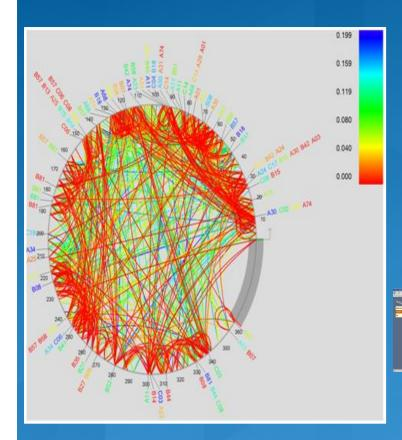
 Worker role copies the input files to its local storage, computes p-values for a subset of the allele-codon pairs, copies the partial results back to blob storage and updates the tracking tables.

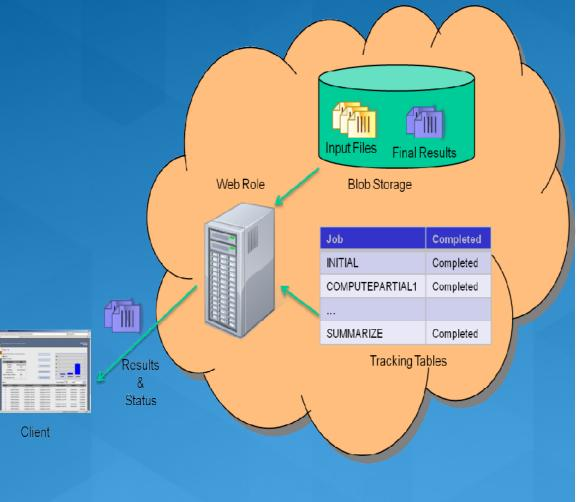


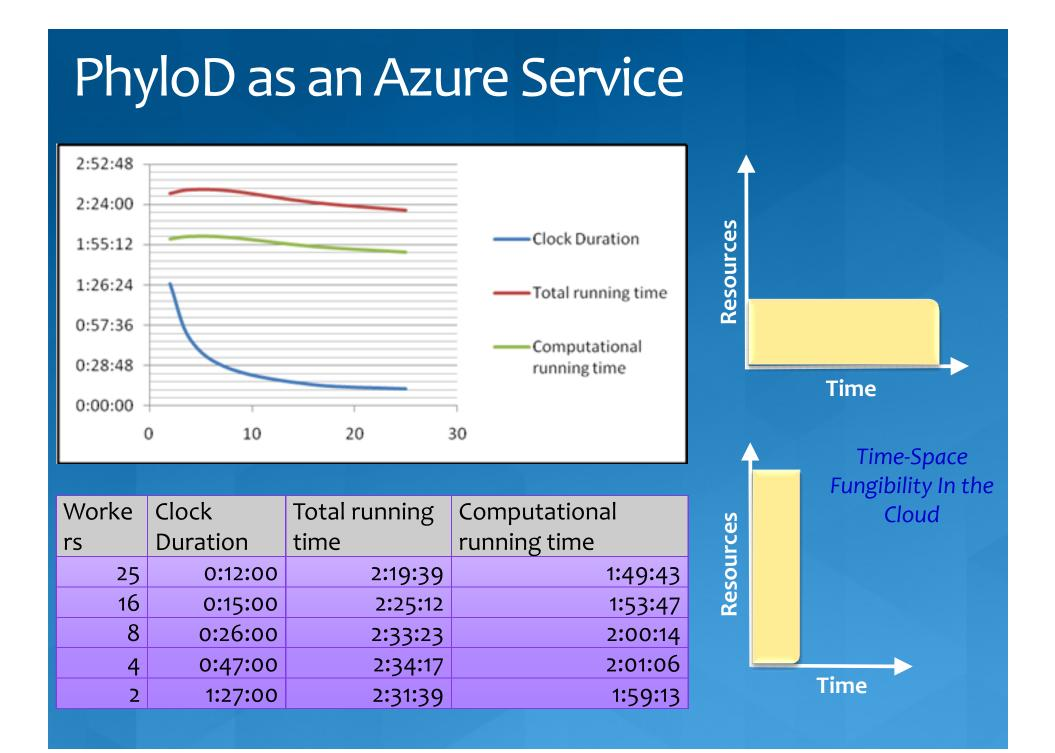
Worker role copies input files and COMPUTEPARTIAL outputs to local storage, computes q-values for each allele-codon pair, copies results to the blob storage and updates tracking tables.



Web role serves the final results from blob storage and status reports from tracking tables.







Reference Data on Azure

Ocean Science data on Azure SDS
Two terabytes of coastal and model data

CompFi data on Azure SDS
BATS, daily tick data for stocks (10 years)
XBRL call report for banks (10,000 banks)

Storing select seismic data on Azure, NSF consortium that collects and distributes global seismological data.

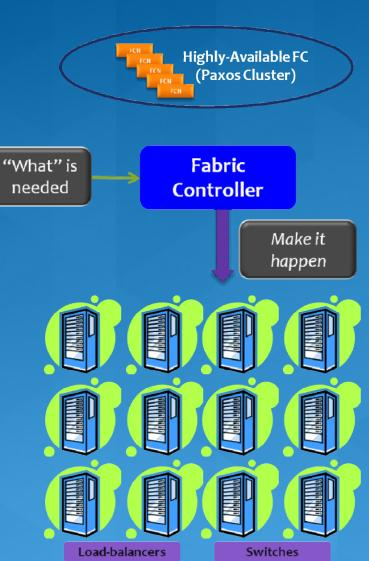
- Data sets requested worldwide
- Includes images, seismograms, events...





Windows Azure Compute Fabric Fabric Controller

- Owns all data center hardware
- Uses inventory to host services
- Deploys applications to free resources
- Maintains the health of those applications
- Maintains health of hardware
- Manages the service life cycle starting from bare metal



Windows Azure Compute Fabric Fault Domains

Purpose: Avoid single points of failures

- Unit of a failure
 - Examples: Compute node, a rack of machines
- System considers fault domains when allocating service roles
- Service owner assigns number required by each role
 - Example: 10 front-ends, across 2 fault domains

Fault domains




Allocation is across fault domains

Windows Azure Compute Fabric Update Domains

Purpose: ensure the service stays up while undergoing an update

- Unit of software/configuration update
 - Example: set of nodes to update
- Used when rolling forward or backward
- Developer assigns number required by each role
 Example: 10 front-ends, across 5 update domains





Allocation is across update domains

Windows Azure Compute Fabric The FC Keeps Your Service Running

Windows Azure FC monitors the health of roles

- FC detects if a role dies
- A role can indicate it is unhealthy
 - Current state of the node is updated appropriately
 - State machine kicks in again to drive us back into goals state

Windows Azure FC monitors the health of host
If the node goes offline, FC will try to recover it

If a failed node can't be recovered, FC migrates role instances to a new node

- A suitable replacement location is found
- Existing role instances are notified of config change

Windows Azure Compute Fabric **Behind the Scenes Work** Windows Azure provisions and monitors hardware Compute nodes, TOR/L2 switches, LBs, access routers, and node OOB control elements Hardware life cycle management Burn-in tests, diagnostics, and repair Failed hardware taken out of pool Application of automatic diagnostics Physical replacement of failed hardware Capacity planning On-going node and network utilization measurements Proven process for bringing new hardware capacity online

The Cloud Empowers the Long Tail of Research

Research Funding

- 1. Have good idea
- 2. Write proposal
- 3. Wait 6 months
- If successful, wait 3 months to get \$\$\$
- 5. Install Computers
- 6. Start Work

Science Start-ups

- 1. Have good idea
- 2. Write Business Plan
- 3. Ask VCs to fund
- 4. If successful...
- 5. Install Computers
- 6. Start Work

Cloud Computing Model

- 1. Have good idea
- 2. Grab nodes from Cloud provider
- 3. Start Work
- 4. Pay for what you actually

used

Poised to reach a broad class of new users

Slide compliments of Paul Watson, University of Newcastle (UK)

Emergence of a Fourth Research Paradigm

Thousand years ago – Experimental Science
Description of natural phenomena

Last few hundred years – Theoretical Science

Newton's Laws, Maxwell's Equations...

Last few decades – Computational Science
Simulation of complex phenomena

Today – Data-Intensive Science



- Data captured by instruments, sensor networks
- Data generated by simulations
- Data generated by computational models



Astronomy was one of the first disciplines to embrace dataintensive science with the Virtual Observatory (VO), enabling highly efficient access to data and analysis tools at a centralized site. The image shows the Pleiades star cluster form the Digitized Sky Survey combined with an image of the moon, synthesized within the WorldWide Telescope

Takeaways

Challenges facing research in science & technical computing Our ability to collect data outpaces our ability to analyze Develop, manage, maintain research services, OpEx >> CapEx The Economics Are Changing towards Cloud Computing Big Data centers Offer Big Economies of Scale Cloud Computing Transfers Risks Away from Providers The Application Model for Cloud Computing Is Evolving Dryad, Hadoop!, cloud computing platforms such as Azure Advantages to being "Close to the Metal" versus Advantages to programming against a Higher Level Just because the infrastructure scales doesn't mean the app will ! Many Obstacles to Ubiquitous Cloud Computing The Economic Forces Will Dominate the Obstacles There's Too Much to Gain... It Will Grow!



© 2009 Microsoft Corporation. All rights reserved. Microsoft, Windows, Windows Vista and other product names are or may be registered trademarks and/or trademarks in the U.S. and/or other countries. The information herein is for informational purposes only and represents the current view of Microsoft Corporation as of the date of this presentation. Because Microsoft must respond to changing market conditions, it should not be interpreted to be a commitment on the part of Microsoft, and Microsoft cannot guarantee the accuracy of any information provided after the date of this presentation. MICROSOFT MAKES NO WARRANTIES, EXPRESS, IMPLIED OR STATUTORY, AS TO THE INFORMATION IN THIS PRESENTATION.