

An Architectural Framework for Consistent UI in Android App Development

Abdul-Rahman Mawlood-Yunis Wilfrid Laurier University Waterloo, Canada amawloodyunis@wlu.ca

The Thirteenth International Conference on Building and Exploring Web Based Environments WEB 2025

March 09 to March 13, 2025 - Lisbon, Portugal

- The UI is crucial in app development.
- A framework for a consistent UI in Android apps is proposed.
- Utilizes OOP principles like abstraction and inheritance.



The UI is crucial in app development

- The user interface (UI) holds significant importance in interactive apps and application development, particularly in mobile apps
- An attractive and user-friendly visual interface becomes increasingly crucial and plays an essential role in determining their success
- Extensive research in software engineering, design patterns, software architecture, human interaction, and related fields have been dedicated to the proper UI design for interactive apps and applications



• The UI is crucial in app development.

A framework for a consistent UI in Android apps is proposed.

this work takes a broad approach by focusing on reusing the whole or important components of the page as the user navigates between different screens of an app. In other words, this work develops an architectural framework that enables persistent UI across app screens, ensuring a cohesive user experience as users move from one screen to another.



- The UI is crucial in app development.
- A framework for a consistent UI in Android apps is proposed.
- Utilizes OOP principles like abstraction and inheritance.



Overview of the Proposed Architecture

- Key components:
- Base View
- Derived Views
- Customizing Views Behavior



Base View

- Defines a common structure for all screens.
- Includes shared UI components.
- Implement feature that enables extension, i.e., set page content
- Include helper methods used by derived classes as abstract method.

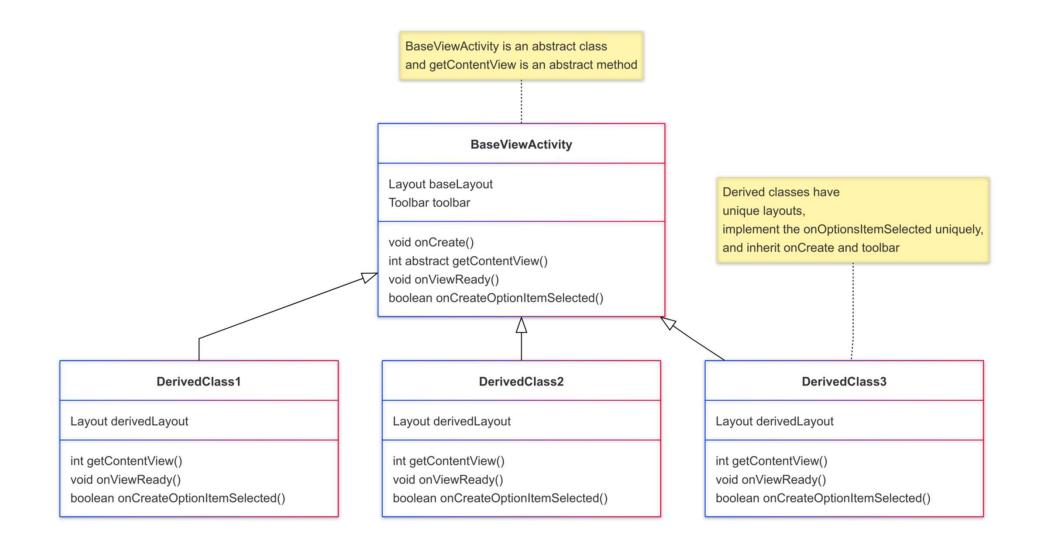


Derived Views

- Extend the Base View, to inherit free functionality (code reuse)
- Customize UI components and behavior.
- Override abstract methods.



Architecture Diagram





Implementation

The main components that implementation to be implemented include:

- - Base View implementation
- Derived Views implementation
- - UI customization



Base View snippe

public abstract class BaseActivity extends AppCompatActivity {

@Override
protected void onCreate(Bundle savedInstanceState) {

setContentView(R.layout.activity_base);

Toolbar myToolbar = findViewById(R.id.**in_base_my_toolbar**);

setSupportActionBar(myToolbar);

onViewReady(savedInstanceState, getIntent());

protected void onViewReady(Bundle savedInstanceState, Intent
intent) {
 // To be used by child activities.
 }

protected abstract int getContentView();

public boolean onOptionsItemSelected(MenuItem menuItem) {

WILFRID LAURIER UNIVERSITY LAURIER Inspiring Lives. Derived Views implementatior Snippet public class NewMainActivity extends BaseActivity implements
OnItemSelectedListener {

LinearLayout linearLayout;

@Override
protected int getContentView() {
 return R.layout.first_page;
}

@Override
protected void onViewReady(Bundle savedInstanceState,

Intent intent) {
super.onViewReady(savedInstanceState, intent);

linearLayout = findViewById(R.id.baseLayout);
LayoutInflater layoutInflater =
LayoutInflater.from(NewMainActivity.this);

layoutInflater.inflate(getContentView(), linearLayout, true);



JI customization

public class ChildActivity extends BaseActivity {

public boolean onOptionsItemSelected(MenuItem menuItem) {
 int id = menuItem.getItemId();
 String phoneNumber = "613 000 0000";

switch (id) {

case R.id.action_one:

Intent intent = **new** Intent(ChildActivity.**this**, ThirdActivity.**class**); startActivity(intent); **break**; **case** R.id.*action_two*:

intent = new Intent(ChildActivity.this, NewMainActivity.class);
 startActivity(intent);

break;

case R.id.action_three:

```
intent = new Intent(Intent.ACTION_DIAL);
intent.setData(Uri.parse("tel:" + phoneNumber));
if (intent.resolveActivity(getPackageManager()) != null) {
    startActivity(intent);
```

} break;

case R.id.action_about:

} return true;

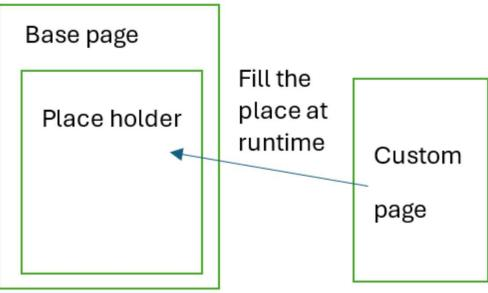


Architecture Validation

- An app was developed to validate the framework
 - newMian page inherit free toolbar,
 - Child1 page, implements different toolbar functionalities
 - All pages have consistent toolbar
- Consistent UI across multiple screens tested
- Toolbar component reused.

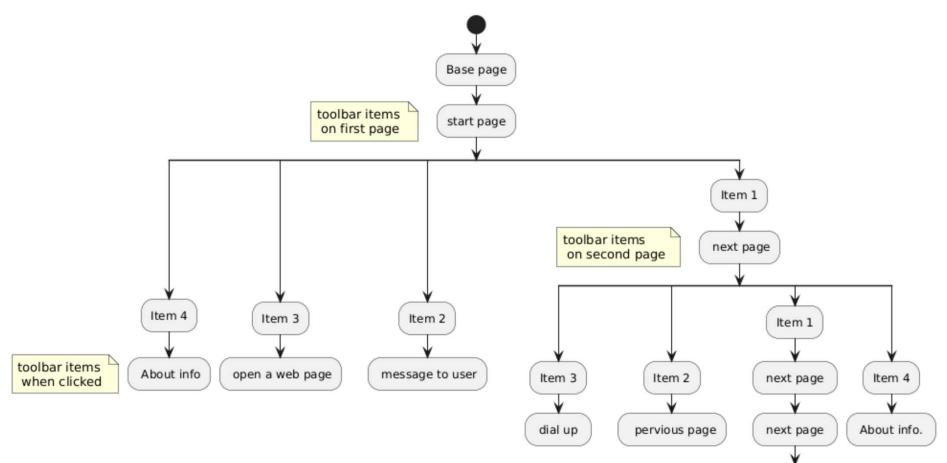


- At run time, page content will replace the place holder content
- The replace could be done any number of times, it depends on the application
- Each page is a custom page of the app/application





App Navigation implementation using proposed framework





next page

Conclusion

- The proposed architecture:
 - Enhances UI consistency in Android apps.
 - Facilitates code reuse and modularity.
 - Can be extended to web development.



Thanks

You can download entire code here:

http://bohr.wlu.ca/amawloodyunis/framework/ArchitecturalFramework.zip

